

# **SPECS AND INSTALL INSTRUCTIONS**

# SKU: 6' CF-HKNUC

# **Thermoplastic Coating**

Our outdoor furniture is covered in a copolymer-based thermoplastic powder coating. Thermoplastic is environmentally safe, the coating will never fade, crack, peel, warp, or discolor for the life of the product. Thermoplastic has the best adhesion rate of any other process. This keeps the metal base free of any corrosion possibilities. Thermoplastic is applied at a thickness of 25-30 mils. This allows maximum protection with the best possible surface. Thermoplastic can be easily repaired. Cuts are repaired by heating the affected area with an industrial heat gun. The thermoplastic will rebind itself. The properties of thermoplastic also make spray painting difficult for vandals. Simply wash product with a standard industrial cleaner.

## Specifications

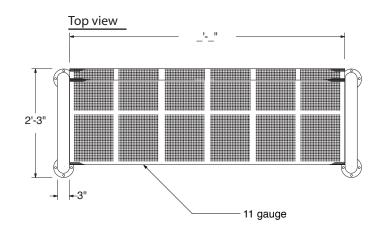
#### General

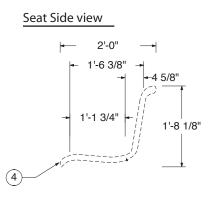
All of the listed products above are protected with Thermoplastic coating. Predrilled holes for surface mounting. Cast iron legs. Signature series customized benches have four optional areas for text and graphics.

Check for any damaged or missing parts of if you have problems assembling your furniture / equipment please call our Customer Service Representatives.

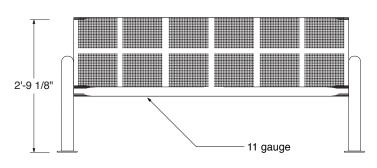


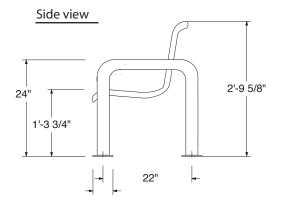
# Roll Formed Bench(Wire, Perforated)





Front View



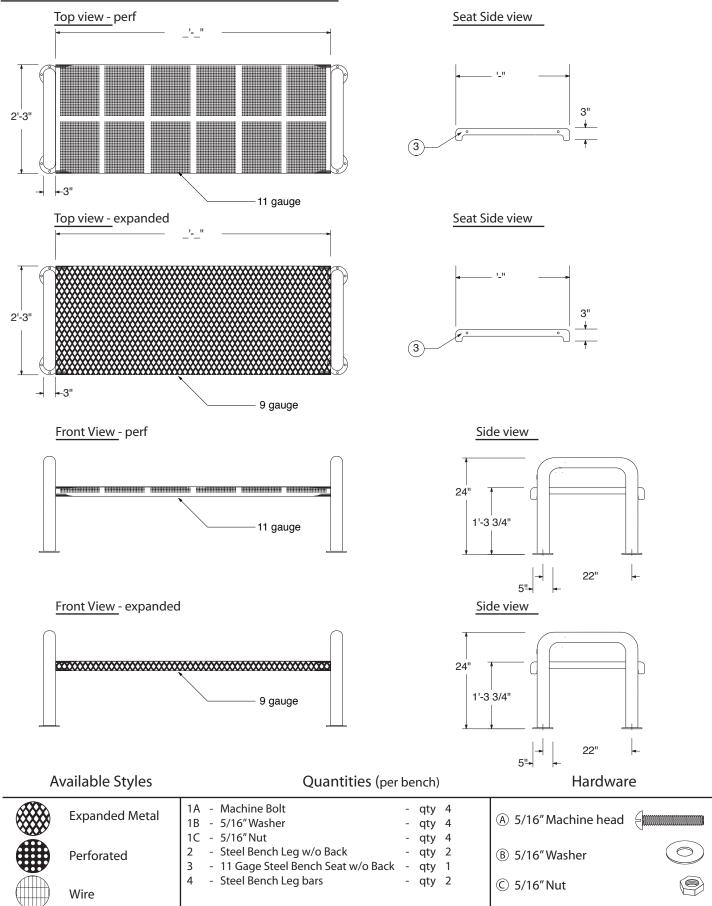


Back View 11 gauge

Available Styles	Available Styles Quantities (per bench)		Hardware	
Perforated Wire	<ul> <li>1A - Machine Bolt</li> <li>1B - 5/16" Washer</li> <li>1C - 5/16" Nut</li> <li>2 - Steel Bench Leg w/o Back</li> <li>3 - 11 Gage Steel Bench Seat w Back</li> <li>4 - Steel Bench Leg bar</li> </ul>	- qty 4 - qty 4 - qty 4 - qty 2 - qty 1 - qty 2	<ul> <li>A 5/16" Machine head</li> <li>B 5/16" Washer</li> <li>C 5/16" Nut</li> </ul>	

scale 1/2" = 1'



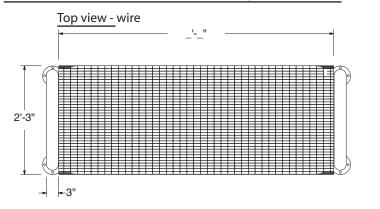


### Roll Formed Bench without Back(Perforated, Expanded, Wire)


scale 1/2" = 1'



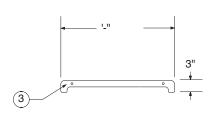
## Roll Formed Bench without Back(Perforated, Expanded, Wire)



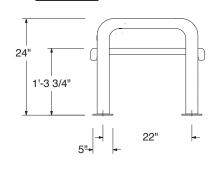
Front View - wire







Side view



Available Styles		Quantities (per bench)		Hardware	
	Expanded Metal	1A - Machine Bolt 1B - 5/16"Washer 1C - 5/16"Nut	- qty 4 - qty 4	(A) 5/16" Machine head	
	Perforated	<ul> <li>2 - Steel Bench Leg w/o Back</li> <li>3 - 11 Gage Steel Bench Seat w/o Back</li> </ul>	- qty 4 - qty 2 - qty 1	B 5/16" Washer	$\bigcirc$
	Wire	4 - Steel Bench Leg bars	- qty 2	© 5/16" Nut	P

scale 1/2" = 1'

