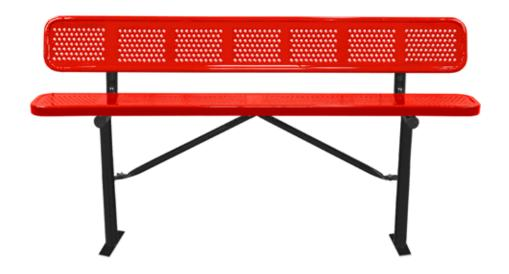


SPECS AND INSTALL INSTRUCTIONS

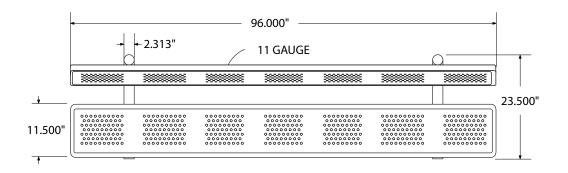
8' STANDARD PERFORATED BENCH W BACK IN-GROUND

Wt. 190 lbs

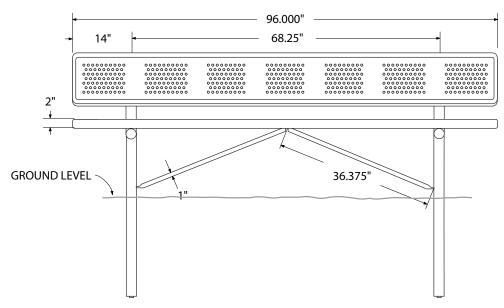
photo



top view

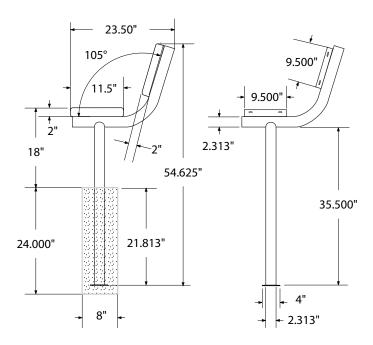


front





side view



product finish



The functional surfaces of our furniture are covered in a copolymer-based thermoplastic powder coating. Thermoplastic is environmentally safe, the coating will never fade, crack, peel, warp, or discolor for the life of the product. Thermoplastic is applied at a thickness of 25-30 mils.



Tubular legs and understructure parts are made from galvanized steel and are finished with black polyester powder coating.

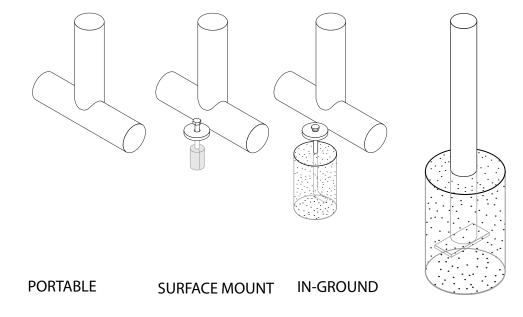
mounting types

P = Portable : no mount

SM = Surface Mount: concrete anchors through discs welded to legs

IG= In-Ground: J-rods set in concete through discs welded to legs

IG= In-Ground 2 nd option extra long legs



IN-GROUND

