

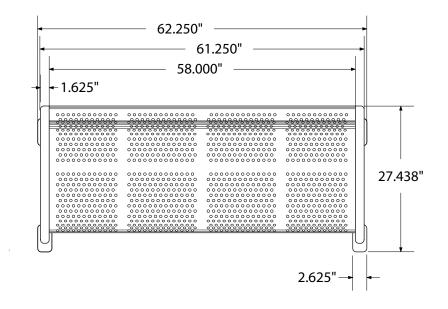
SPEC SHEET: RFP5-PERF

5' PERSONALIZED PERF BENCH SURFACE MOUNT


Wt. 265 lbs



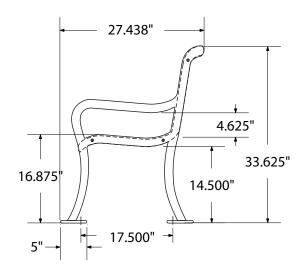
top view

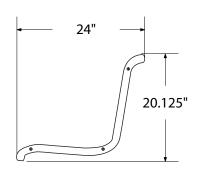


front view



side view





product finish



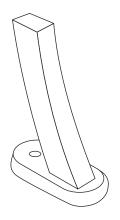
The functional surfaces of our furniture are covered in a copolymer-based thermoplastic powder coating. Thermoplastic is environmentally safe, the coating will never fade, crack, peel, warp, or discolor for the life of the product. Thermoplastic is applied at a thickness of 25-30 mils.

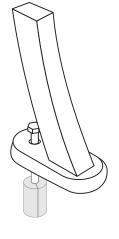
mounting types

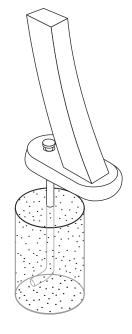
P = Portable : no mount

SM = Surface Mount: concrete anchors through discs welded to legs

IG= In-Ground: J-rods set in concrete through discs welded to legs







PORTABLE

SURFACE MOUNT

IN-GROUND