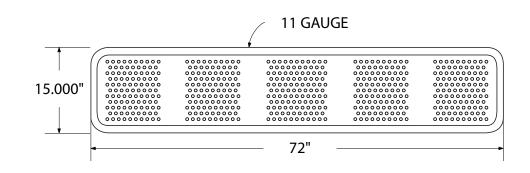


SPEC SHEET: B6PLIG

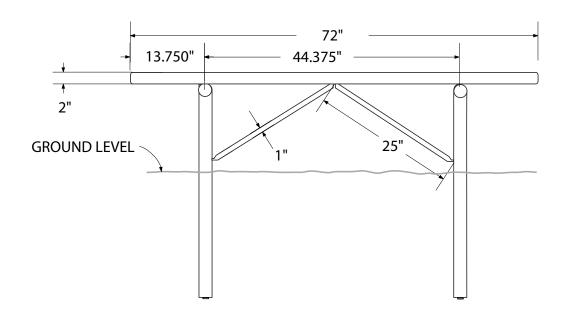
6' STANDARD PERF PLAYER'S BENCH WITHOUT BACK IN-GROUN D Wt. 91 lbs

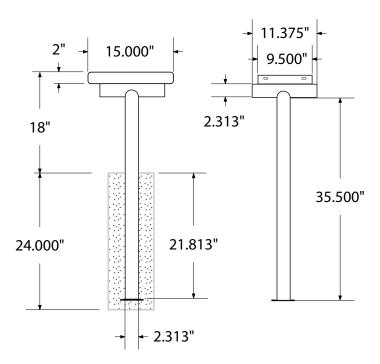


top view



front





product finish



The functional surfaces of our furniture are covered in a copolymer-based thermoplastic powder coating. Thermoplastic is environmentally safe, the coating will never fade, crack, peel, warp, or discolor for the life of the product. Thermoplastic is applied at a thickness of 25-30 mils.



Tubular legs and understructure parts are made from galvanized steel and are finished with black polyester powder coating.

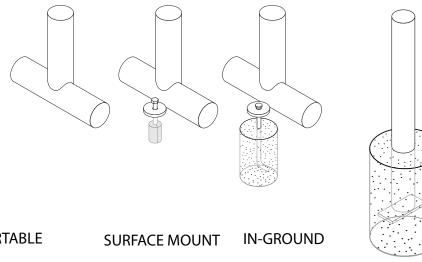
mounting types

P = Portable : no mount

SM = Surface Mount: concrete anchors through discs welded to legs

IG= In-Ground: J-rods set in concete through discs welded to legs

IG= In-Ground 2 nd option extra long legs



IN-GROUND

PORTABLE