

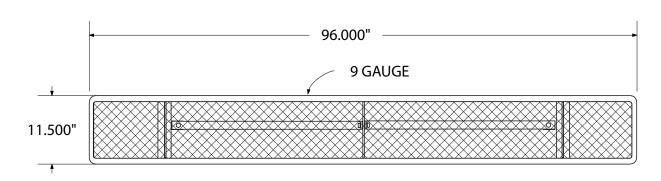
# SPEC SHEET: B8XPIG

## 8' STANDARD EXPANDED BENCH WITHOUT BACK IN-GROUND

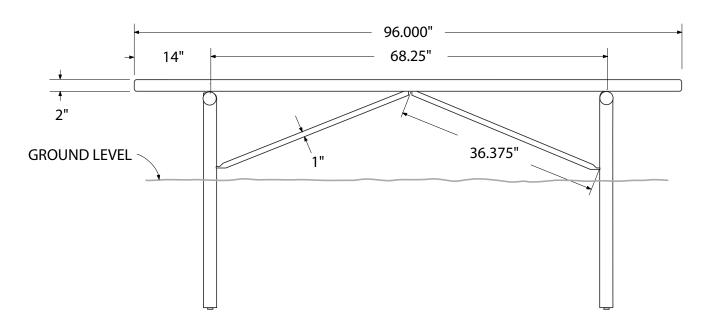
**Wt. 94 lbs** 



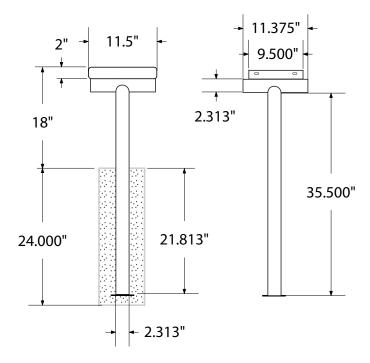
## top view



#### front



#### side view



## product finish



The functional surfaces of our furniture are covered in a copolymer-based thermoplastic powder coating. Thermoplastic is environmentally safe, the coating will never fade, crack, peel, warp, or discolor for the life of the product. Thermoplastic is applied at a thickness of 25-30 mils.



Tubular legs and understructure parts are made from galvanized steel and are finished with black polyester powder coating.

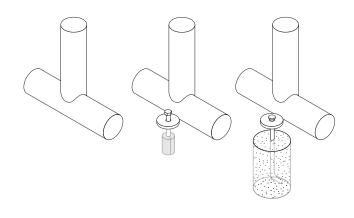
## mounting types

P = Portable : no mount

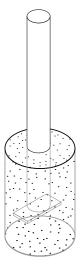
SM = Surface Mount: concrete anchors through discs welded to legs

IG= In-Ground: J-rods set in concete through discs welded to legs

IG= In-Ground 2 nd option extra long legs



PORTABLE SURFACE MOUNT IN-GROUND



**IN-GROUND**