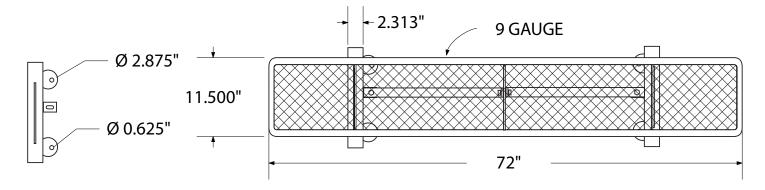


# SPEC SHEET: B6XPSM

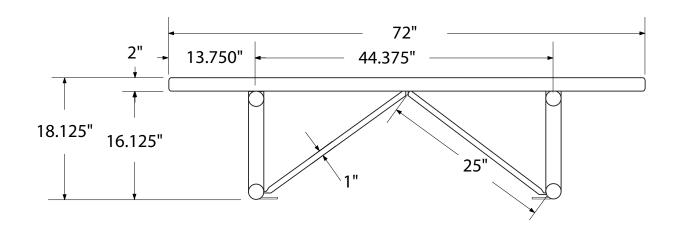
## 6' STANDARD EXPANDED BENCH WITHOUT BACK SURFACE MOUNT Wt. 76 lbs

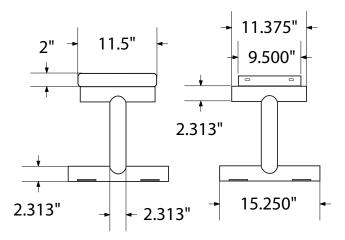


### top view



#### front





### product finish



The functional surfaces of our furniture are covered in a copolymer-based thermoplastic powder coating. Thermoplastic is environmentally safe, the coating will never fade, crack, peel, warp, or discolor for the life of the product. Thermoplastic is applied at a thickness of 25-30 mils.



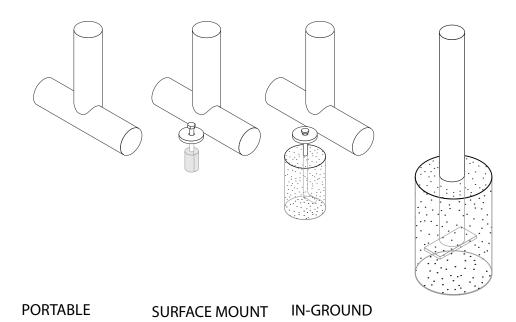
Tubular legs and understructure parts are made from galvanized steel and are finished with black polyester powder coating.

## mounting types

P = Portable : no mount

SM = Surface Mount: concrete anchors through discs welded to legs

IG= In-Ground: J-rods set in concete through discs welded to legs



**IN-GROUND**